UCSF

UC San Francisco Previously Published Works

Title

Psychiatric and Substance-Related Problems Predict Recidivism for First-Time Justice-Involved Youth.

Permalink

https://escholarship.org/uc/item/525306qq

Journal

Journal of the American Academy of Psychiatry and the Law, 51(1)

Authors

Ordorica, Catalina Dauria, Emily Kemp, Kathleen et al.

Publication Date

2023-03-01

DOI

10.29158/JAAPL.220028-21

Peer reviewed



HHS Public Access

Author manuscript

J Am Acad Psychiatry Law. Author manuscript; available in PMC 2024 March 01.

Published in final edited form as:

J Am Acad Psychiatry Law. 2023 March; 51(1): 35-46. doi:10.29158/JAAPL.220028-21.

2021–2–12 Psychiatric and Substance-Related Problems Predict Recidivism For First-Time Justice-Involved Youth

Marina Tolou-Shams, Ph.D.*,^a [Professor], Johanna B. Folk, Ph.D.^a [Assistant Professor], Evan D. Holloway, Ph.D.^a [Postdoctoral Fellow], Catalina M. Ordorica, M.Ed.^a [Clinical Research Coordinator], Emily F. Dauria, MPH, Ph.D.^a, Kathleen Kemp, Ph.D.^b [Assistant Professor], Brandon D.L. Marshall, Ph.D.^c [Assistant Professor]

^aUniversity of California, San Francisco, Department of Psychiatry and Behavioral Sciences, 1001 Potrero Ave, San Francisco, CA, U.S., 94110

^bThe Warren Alpert Medical School of Brown University, Department of Psychiatry and Human Behavior, 222 Richmond St, Providence, RI 02903

^cBrown University School of Public Health, Department of Epidemiology, 121 South Main Street, Providence, RI 02903

Abstract

Justice-involved youth with clinically significant co-occurring psychiatric and substance-related problems are at increased risk for recidivism. Less is known about how psychiatric symptoms (i.e., internalizing and externalizing) and substance-related problems (i.e., alcohol and cannabis) interact to predict recidivism, especially at first court contact. Among 361 first-time justiceinvolved youth aged 12 to 18, we used nested, multivariate, negative binomial regression models to examine the association between psychiatric symptoms and substance-related problems, accounting for demographic and legal covariates, with 24-month recidivism (i.e., number of new charges). Clinically significant externalizing symptoms and alcohol-related problems predicted recidivism. Moderation analyses revealed that alcohol-related problems drove recidivism for youth without clinically significant psychiatric symptoms and externalizing symptoms predicted recidivism, regardless of alcohol-related problems. After accounting for other predictors, Latinx, Black non-Latinx, and multiracial non-Latinx youth were more likely to recidivate at followup than White non-Latinx youth. Systematic screening, referral, and linkage to treatment for psychiatric and substance-related problems are needed to reduce recidivism risk among firsttime justice-involved youth. Differences in recidivism rates by race/ethnicity not attributable to behavioral health needs suggest it is imperative to concurrently deploy large-scale structural interventions designed to combat systemic racial bias and disproportionate minority contact within the juvenile justice system.

Keywords

juvenile justice; mental health; racial disparities; recidivism; substance use	

^{*}Corresponding author; marina.tolou-shams@ucsf.edu.

Arrest rates for youth under the age of 18 have declined over 50% in the last decade, with approximately 700,000 youth arrested in 2019 compared to over 1.6 million in 2010¹. Most youth arrests are due to property crimes and simple assault¹, and Black and Latinx youth are arrested at disproportionately higher rates for the same crimes compared to their White peers². Primary prevention efforts in the community (e.g., school-based interventions) have focused on developing, testing, and implementing large-scale, broad delinquency prevention interventions³ (e.g., Pittsburgh Youth Study) to prevent youth from coming into contact with the justice system; however, empirically supported secondary prevention interventions to offset recidivism for first-time justice-involved youth are lacking. Ongoing juvenile justice reform efforts focus on diverting youth from detention and keeping youth in the community and with their families with the appropriate, best practice supports. To meet the goals of such reform, there is a growing need to identify and target mechanisms of change to reduce the risk of youth recidivism⁴, particularly for first-time justice-involved youth who are initially diverted from detention.

Substance use and related problems have been repeatedly identified as salient predictors of recidivism among both youth and adults 5,6,7,8 . Justice-involved youth report higher rates of lifetime and recent substance use 8 and misuse 9 compared to their non-justice-involved peers. Of note, among first-time justice-involved youth (M= 14.5 years) nearly 50% reported lifetime cannabis use; 80% of youth reporting lifetime use reported frequent cannabis use in the past four months 10 . Many youth endorsed lifetime alcohol use (30%), with most reporting recent use 10 (past 4 months). Comparisons of substance use by youth race and ethnicity have been conducted across a variety of justice-settings. Among detained youth, White adolescents were more likely to have used substances compared to their Black peers 11,12 . Similarly, White youth were more likely to use substances compared to non-White youth referred to alternative to detention programs 13 . Substance use predicts recidivism among justice-involved youth after accounting for other factors, such as prior delinquency, gender, ethnicity, and age 5,8 and is, therefore, critical to consider in understanding and preventing recidivism.

Justice-involved youth also have high rates of psychiatric need, with rates of psychiatric diagnoses ranging from approximately 30% to 80% 12,14,15,16,17,18. Justiceinvolved youth are commonly diagnosed with depressive^{8,14,19}, post-traumatic stress^{14,20}, externalizing 12,14,21,22 (e.g., attention deficit hyperactivity disorder, disruptive behavior disorder), and mood^{8,14} disorders. Racial and ethnic differences in rates of psychiatric diagnoses have been documented among justice-involved youth, with some variability according to setting. Among youth in detention, White youth had significantly higher rates of any psychiatric disorder diagnosis than Black youth, including any disruptive behavior disorder and conduct disorder¹². Among youth residing in residential facilities, Black youth were more likely than White and Latinx youth to be diagnosed with conduct disorder while White males were more likely to be diagnosed with ADHD, adjustment, anxiety, eating, and mood disorders than Black males²³. Similarly, a single U.S. state sample of all justice-involved youth (including detained and community supervised youth) found Black youth were more likely to be diagnosed with disorders related to aggression or impulse control compared to White youth²⁴. Psychiatric symptoms have been documented as a driver of recidivism, specifically among youth on parole following release from detention²⁵.

Psychiatric symptoms and substance-related problems cannot be considered in isolation, as rates of co-occurring disorders range from 21²⁶ to 61 percent¹⁷ among justice-involved youth. As with psychiatric and substance use disorders more generally, rates of co-occurring disorders are particularly high for White youth²⁶. Evidence suggests substance use moderates the association between youths' psychiatric symptoms and recidivism²⁷. Further, among community-supervised justice-involved youth referred for a mental health evaluation, those with co-occurring psychiatric and substance use disorders were approximately six times more likely than their non-dually diagnosed peers to be detained over a 12-month follow-up period⁸. Despite the well-documented psychiatric and substance-related needs of justice-involved youth¹⁰, less is known about the interplay of these needs and how they influence the legal trajectories of youth following first ever juvenile court contact. Disentangling the association of psychiatric symptoms and substance-use related problems with recidivism for youth at their first contact with the justice system, while critically considering the impact of race, ethnicity, sex, and age (i.e., static factors associated with recidivism) will be key to identifying the level (e.g., individual, structural) and type (e.g., substance use, co-occurring) of intervention that could keep youth at the diversion stage from future justice involvement.

Current Study

The current study examined predictors of recidivism (i.e., number of new legal charges) among youth enrolled in Project EPICC (Epidemiological Project Involving Children in the Court), a two-year longitudinal study of first-time justice-involved youth ¹⁰. Consistent with the approach taken by Tolou-Shams et al. ⁸, we examine psychiatric symptoms and substance-related problems (specifically alcohol and cannabis related problems, henceforth referred to as substance-related problems) as predictors of recidivism while considering the impact of relevant demographic and legal history factors on recidivism. We hypothesized that substance-related problems, psychiatric symptoms, and their co-occurrence would predict youth recidivism (i.e., number of new legal charges) over the two-year follow-up period, and that ethnoracial minoritized youth would be disproportionately represented among youth who recidivate.

Methods

Participants and Procedure

Participants were 361 first-time justice-involved youth and an involved caregiver. To be eligible for participation, youth had to: be between 12 and 18 years old; have been in contact with the court for the first time within the past 30 days; have an open status (e.g., truancy) and/or delinquent petition (e.g., assault); be living in the community; and have an involved caregiver willing to participate. Study exclusion criteria included cognitive impairment that would impede ability to complete assessments, caregiver's unwillingness to participate, or if the caregiver and youth had not lived in the same household for at least the prior six months.

Participants were recruited through a large family court in the northeastern region of the United States. Potential participants received a study flyer with their court appointment date notification letter and were approached by research assistants at their first appointment to

determine interest and eligibility. Interested youth and families were screened in a private setting at the court and for those eligible, caregiver consent and youth assent were obtained off-site at the participant's home, private community space, or research lab. Court staff estimates and records indicated approximately 50% of the 4,800 juveniles seen at the court setting during the enrollment period were potentially eligible. Youth and caregiver assessments (less than two hours in duration) were conducted using tablet-based, audio-assisted computerized assessment²⁶ in English and Spanish (caregiver only). Follow-up assessments were conducted every four months post-baseline for 24 months. Additional study methods are reported in Tolou-Shams et al.¹⁰. The current report uses data from the baseline assessment and official court records of recidivism across the 24-month follow-up period. The Principal Investigator's university and collaborating sites' Institutional Review Boards (and Office for Human Research Protections) approved all study procedures.

Measures

Demographic Characteristics—Youth and caregiver age, sex, race, and ethnicity were assessed at baseline. Caregivers also reported whether the youth had ever been placed outside of the home (e.g., foster care, group home) or hospitalized on an inpatient psychiatric unit.

Youth Psychiatric Symptoms—Youth internalizing and externalizing symptoms were assessed using the Behavior Assessment System for Children, Second Edition²⁹ (BASC-2). Prior research suggests whereas adolescents tend to capture and report their internal states accurately³⁰, their reports on externalizing behaviors (e.g., oppositional behavior) tend to be less reliable^{31,32}; therefore, we used adolescent self-report of internalizing symptoms and caregiver report for externalizing symptoms. The Internalizing composite scale is a broad index of inwardly directed distress and combines seven subscales: Atypicality (9 items; e.g., I see weird things), Locus of Control (9 items; e.g., "What I want never seems to matter"), Social Stress (10 items; e.g., "I feel out of place around people"), Anxiety (13 items; e.g., "I worry but I don't know why"), Depression (12 items; e.g., "I feel depressed"), Sense of Inadequacy (10 items; e.g., "I fail at things"), and Somatization (7 items; e.g., "I often have headaches") subscales. Responses were captured using true/false responses and 4-point Likert scales (1=never to 4=almost always). The Externalizing composite scale consists of the Hyperactivity (8 items; e.g., "Acts without thinking"), Aggression (10 items; e.g., "Threatens to hurt others"), and Conduct Problems (14 items; e.g., "Gets into trouble:) subscales, and is characterized by disruptive behavior problems such as aggression, hyperactivity and delinquency. Caregivers responded to items on 4-point Likert scales (1= never to 4=almost always). The sum of points for each composite scale provided a raw score then converted to a t-score (standardized scores with a mean of 50 and standard deviation of 10) based on a general adolescent sample; scores were dichotomized to reflect clinically significant symptoms, reflected by t-scores greater than or equal to 70.

Youth Substance-Related Problems—Substance-related problems were assessed using the 24-item Brief Young Adult Alcohol Consequences Questionnaire³³ (α = .86) and the 21-item Brief Marijuana Consequences Scale³⁴ (α = .83). For each measure, youth responded yes (1) or no (0) to statements describing typical consequences of substance use (e.g.,

"I have taken foolish risks when I have been drinking" for alcohol consequences; "The quality of my work or schoolwork has suffered because of my marijuana use" for cannabis consequences). Overall scores on both scales were sums of all items endorsed. Higher scores suggested more severe alcohol- or cannabis-related problems.

Recidivism—Recidivism was operationalized as the total number of new charges, per official court records, across the 24-month follow-up period (range = 0–16 across the 24 months; range = 0–10 across each 4-month period).

Plan of Analysis

Preliminary analyses consisted of descriptive statistics and examining bivariate associations between youth demographic (age, gender, race/ethnicity, history of out-of-home placement), legal (status versus delinquent offense at first court contact), psychiatric (history of inpatient hospitalization, clinically significant internalizing symptoms, clinically significant externalizing symptoms), and substance (alcohol- and cannabis-related problems) factors with recidivism. The alcohol- and cannabis-related problems variables were highly kurtotic and were therefore log-transformed prior to analysis to normalize the distributions. Due to overdispersion in the recidivism variable (i.e., the conditional variance was greater than the conditional mean), negative binomial regression was used for all analyses involving this outcome. Primary analyses consisted of a stepwise comparison of nested models (model 1: demographic; model 2: legal; model 3: psychiatric; model 4: substance-related problems) predicting recidivism. Secondary analyses were conducted to understand the implications of comorbidity by examining interactions between youth psychiatric symptoms and substance-related problems to predict recidivism.

Results

Sample Characteristics

Demographics—Youth were on average 14.6 years old (*SD*=1.5, range=12–18) and 56.0 percent male. The majority were ethnoracial minoritized youth (33.0% White non-Latinx, 11.4% Black non-Latinx, 7.8% other non-Latinx, 6.9% multi-racial non-Latinx, 41.0% Latinx), and 51.0 percent had initial system contact for a delinquent offense. Additional descriptive statistics are presented in Table 1. Caregivers were predominantly female (86.7%) and biological parents (92.8%), on average 41.0 years old (*SD* = 7.3 years), and the majority identified as a member of ethnoracial minoritized group (43.9% White non-Latinx, 8.9% Black non-Latinx, 9.7% other non-Latinx, 4.4% multi-racial non-Latinx, 33.1% Latinx). Approximately two-thirds of caregivers (63.6%) reported an annual household income below \$30,000, with an average of 3.8 people dependent upon this income; 64.8% reported receiving public assistance (e.g., food stamps, Supplemental Nutrition Assistance Program [SNAP], Women, Infants, and Children [WIC], Supplemental Security Income [SSI]).

Psychiatric symptoms and substance use—Youth in the current sample exhibited a range of behavioral health needs. Regarding psychiatric symptoms, 18.3% of youth were in the clinical range for externalizing problems and 14.1% for internalizing problems;

10.2% had a lifetime history of out-of-home placement and 12.7% of inpatient psychiatric hospitalization. Overall, youth reported low levels of problems related to use of alcohol (*M*=0.89, *SD*=2.39, range=0–13; 81.4% reported no consequences) and cannabis (*M*=1.24, *SD*=2.58, range=0–21; 67.3% reported no consequences).

Recidivism—The rate of recidivism was 35.7 percent (n = 129), with participants recidivating, on average, once during the 24-month follow-up period (SD = 2.27); most (n = 232, 64.3%) had zero new charges (see Figure 1).

Attrition—Although 401 youth-caregiver dyads were enrolled for longitudinal follow-up in the parent study 10 , the current sample was restricted to the 361 (90.0%) with complete data on key predictors of recidivism. Youth included versus excluded (due to missing data) from analyses did not differ on key demographic and historical factors (i.e., age, gender, race/ethnicity, lifetime history of out-of-home placement or psychiatric hospitalization), psychiatric symptoms, or alcohol-related problems; youth included in the analytic sample reported significantly more cannabis-related problems, t(30.49)=-2.391, p=.023, than youth who were excluded.

Bivariate Analyses

Bivariate negative binomial regressions were used to examine the associations between youth demographic, legal, psychiatric, and substance use factors with recidivism. Demographic factors associated with recidivism included identifying as Latinx compared to White non-Latinx (B=0.54, p=.039) and reporting lifetime history of out-of-home placement (B=0.68, p=.053). Identifying as male (B=-0.40, p=.076) and Black non-Latinx (B=0.70, p=.059) was marginally associated with recidivism. Age (B=-0.09, p=.232) was unrelated to recidivism. First-time contact due to a first-time delinquent (versus status offense) (B=0.83, p<.001) was associated with recidivism. Regarding psychiatric factors, clinically significant levels of externalizing symptoms (B=0.73, p=.004) were associated with greater likelihood of recidivism whereas clinically significant internalizing symptoms (B=-.99, p=.005) predicted lower likelihood of recidivism. History of inpatient psychiatric hospitalization (B=0.53, p=.098) was marginally associated with increased risk for recidivism. Regarding substance use, greater cannabis use-related problems (B=0.67, p=.047) predicted recidivism and alcohol-related problems (B=0.64, p=.074) marginally predicted recidivism.

Primary Analyses

Results of multivariate negative binomial regression analyses are presented in Table 2. The final step of the model (model 4) included all demographic, legal, psychiatric, and substance use factors (p<.10 at bivariate level). A number of significant demographic predictors emerged. Males recidivated more than females (B=-0.48, p=.035); Black non-Latinx (B=0.96, p=.009), Latinx (B=0.63, p=.004), and multiracial non-Latinx (B=1.12, p=.008) youth recidivated more than White non-Latinx youth; and age was inversely related to recidivism (B=-0.22, p=.004). Youth in first-time contact due to a delinquent offense recidivated more than those with a status offense (B=0.81, p=.001). As in the bivariate analyses, internalizing problems were negatively related to recidivism (B=-0.75, p=.033) and externalizing problems were positively related (B=0.54, p=.037). More problems

associated with alcohol (B=1.17, p=.002), but not cannabis, were positively related to recidivism.

Secondary Analyses

Four additional multivariate negative binomial regression models were conducted to examine the interaction between psychiatric (internalizing and externalizing) and substance use (alcohol- and cannabis-related problems) factors (Table 3). Demographic, legal, psychiatric, and substance use factors were parallel to those included in the final multivariate model. Interactions emerged between alcohol-related problems and both internalizing (B=-1.50, p=.065) and externalizing (B=-1.29, p=.030) problems (see Figure 2). More alcohol-related problems increased risk of accruing more charges for youth in the non-clinical range on internalizing problems. Youth with clinically significant externalizing problems were at high-risk of recidivism regardless of alcohol-related problems, but more alcohol-related problems increased risk of recidivism for youth in the non-clinical range for externalizing problems. There were no significant interactions between youth internalizing or externalizing symptoms and cannabis-related problems.

Discussion

In this sample of first-time justice-involved youth, approximately one-third recidivated, many of whom accrued multiple new charges over the 24-month period, suggesting recidivism risk screening and intervention for this diversion population is warranted. Consistent with prior research and study hypotheses, clinically significant internalizing symptoms predicted lower likelihood of recidivism and externalizing symptoms predicted greater likelihood of recidivism, after accounting for a range of demographic and other known factors associated with recidivism. Past meta-analysis findings revealed a similar pattern for externalizing disorders, though internalizing disorders were associated with lower risk of recidivism only for females³⁵. Our findings suggest that for first-time justiceinvolved youth, externalizing symptoms and alcohol-related problems are critical treatment targets for reducing recidivism. Conversely, internalizing symptoms were associated with lower recidivism risk suggesting these symptoms may be protective against future justice involvement, perhaps because these youth are more socially isolated, withdrawn, and anxious and, therefore, not engaging in behaviors that could potentially lead to justice contact. Furthermore, the association between alcohol-related problems and recidivism was particularly strong for youth with non-clinical levels of externalizing symptoms; this suggests a need to integrate substance use and psychiatric symptom screening and assessment results to fully understand first-time justice-involved youth's risk for recidivism. Ultimately, these findings support the implementation of empirically supported screening practices to inform service referrals to appropriately matched and tailored interventions within the juvenile justice system to reduce the likelihood of continued juvenile justice involvement. Furthermore, substance use problems and co-occurring mental health and substance use problems have been associated with increased risk for rearrest and reincarceration, respectively, among justice-involved adults, ^{36,37} suggesting the relationship between substance use and future criminal justice involvement persists into adulthood.

Substance use and related problems also drive recidivism and must be incorporated into clinical screening and referral to intervention practices. Alcohol-related problems increased the likelihood of recidivism for youth who did not report clinically significant psychiatric symptoms; however, youth with clinically significant externalizing symptoms were more likely to recidivate, regardless of alcohol-related problems. Consistent with prior research in the same jurisdiction, among other community-based justice-involved youth samples and detained youth, cannabis-related problems were more prevalent in our sample than alcohol-related problems. In multivariate analyses, however, only alcohol-related problems predicted recidivism, suggesting it should not be overlooked as a relevant target for recidivism reduction.

Finally, race, ethnicity, gender, and age were also associated with recidivism in this sample, after accounting for the influence of offense type, psychiatric symptoms, and substance-related problems on recidivism. Consistent with extant literature, females were less likely to recidivate than males^{40,41,42} and participants who were younger at first-time justice contact were more likely to recidivate over the subsequent 24 months.^{43,44} Non-Latinx Black, non-Latinx multiracial, and Latinx youth had higher rates of recidivism than non-Latinx White youth. Such findings are consistent with a wealth of evidence that youth of color are disproportionately placed into contact with the justice system at all intercepts, from arrest through sentencing.^{45,46} These findings highlight the impact of institutionalized racism on trajectories of justice involvement, beginning at the point of first contact when diversion from initial detention occurs. Findings also correspond with the notion that the juvenile justice system has become a *de facto* behavioral health system of care for ethnoracial minoritized youth because of limited access to community-based substance use prevention and treatment services for communities of color.⁴⁷

Our study represents a call to action for future research to incorporate and critically consider the complex interplay of systemic factors, such as racism, that can contribute to risk of recidivism along with individual modifiable factors. To effectively reduce likelihood of recidivism for first-time justice involved youth, individual-level interventions to screen, assess, and treat co-occurring psychiatric and substance use needs, implemented concurrently with the development of effective structural-level interventions (e.g., reducing police surveillance in Black neighborhoods, academic-public partnerships, increasing access to community-based substance use and mental health services) to reduce disproportionate minority contact, are warranted. For example, White justice-involved youth are generally more likely to be diagnosed with co-occurring disorders²⁶ yet have lower rates of recidivism; therefore, it is unclear whether treating externalizing and alcohol-related problems would reduce disproportionate minority contact, particularly in the absence of additional structural-level interventions.

Practice Implications

The current results have a number of implications for screening, assessment, and risk management and case planning decisions for justice-involved youth. Consistent with best practices⁴⁸, the current findings highlight the importance of screening for psychiatric symptoms and substance-related problems at initial court contact to identify youth in need of

behavioral health treatment. Referrals based on screening alone, however, are ineffectual in engaging youth into services⁴⁹; yet, there is growing evidence when justice-involved youth are referred to services that are matched with identified needs, recidivism risk is reduced.^{4,50} Furthermore, access to needed interventions⁵¹ and implementation of novel and culturally responsive interventions to engage youth and families into services⁵² will be critical to ensuring receipt of needed treatment. There is a need to study the effectiveness of practice models that implement and embed, for example, brief substance use and mental health interventions⁵³ (e.g., Family Check-Up) at time of first court contact as well as practice models that incorporate family navigator services that bridge the justice system and families to community-based behavioral health providers receiving referrals.⁵⁴

Strengths, Limitations, Future Directions

The current study has a number of strengths, including the prospective design, collecting data from multiple sources (i.e., youth-report, caregiver-report, and official records), and a sample including understudied groups (i.e., females, status offenders). There are some limitations to the current study that can be addressed with future research. First, youth in the current sample were recruited from a single-family court, so findings should be replicated in other jurisdictions. Second, predictors of recidivism were based on self-report data collected in the context of a research study conducted in the court setting, which may have led to underreporting of psychiatric symptoms or substance-related problems out of concern of court-related consequences; however, reported rates in both domains are high and consistent with prior research and are therefore likely to reflect accurate response patterns. Future recidivism risk studies of first-time justice involved youth might consider incorporating a risk-needs-responsivity framework⁵⁵ that examines multiple other criminogenic needs and responsivity factors not included in the current analyses to more holistically understand recidivism risk and need for intervention. Third, we were underpowered to examine differences in predictive associations within specific racial or ethnic subgroups due to sample size. Future research should explore whether alcohol use and externalizing symptoms, as well as their co-occurrence predict recidivism at the same rate for Black and Latinx youth as white youth. Relatedly, future research should examine whether effective treatment of externalizing symptoms and alcohol use reduces inequities in future legal system contact. Finally, the current analyses did not examine structural-level mechanisms that place ethnoracial minoritized youth at increased risk for future court involvement, after controlling for the influence of psychiatric symptoms and substance-related problems. We acknowledge that our findings are limited to examining the relationship between the social construct of ethnoracial categories and recidivism without measures of individual, institutional, or structural racism. Future research should explore ways in which factors such as police bias, institutionalized racism, stigma, and perceived discrimination affect ethnoracial minoritized youths' risk for recidivism and develop systemwide interventions to actively combat those mechanisms.

Conclusion

Externalizing symptoms and alcohol-related problems were the most salient factors associated with recidivism risk for a sample of justice-involved youth at first court contact.

Systematic screening and assessment of these factors and connection to treatment is an essential component of early intervention initiatives designed to reduce the risk of continued justice involvement.

Acknowledgments

This project was funded by grants from the National Institute on Drug Abuse (NIDA; R01DA034538, K24DA046569: Tolou-Shams; K23DA050798: Folk) and National Institute of Mental Health (NIMH; K23MH111606; Kemp)

References

- Office of Juvenile Justice and Delinquency Prevention. Frequently asked questions about juveniles in court [Internet]; 2019. Available from: https://www.ojjdp.gov/ojstatbb/court/faqs.asp. Accessed October 14, 2020
- Pushout Morris M. [Internet]; 2016. Available from: https://pushoutfilm.com/research-and-tools. Accessed October 14, 2020
- 3. Loeber R, Farrington DP, Stouthamer-Loeber M, et al. The development of male offending: Key findings from the first decade of the Pittsburgh Youth Study. Stud Crime Crime Prev. 1998;7(2):141–71
- Vieira TA, Skilling TA, Peterson-Badali M. Matching court-ordered services with treatment needs: Predicting treatment success with young offenders. Crim Justice Behav. 2009 Apr 1;36(4):385–401
- 5. Stoolmiller M, Blechman EA. Substance use is a robust predictor of adolescent recidivism. Crim Justice Behav. 2005 Jun 1;32(3):302–28
- Dowden C, Brown SL. The role of substance abuse factors in predicting recidivism: A Metaanalysis. Psychol Crime Law. 2002 Sep 1;8(3):243–64
- van der Put CE, Creemers HE, Hoeve M. Differences between juvenile offenders with and without substance use problems in the prevalence and impact of risk and protective factors for criminal recidivism. Drug Alcohol Depend. 2014 Jan 1;134:267–74 [PubMed: 24238911]
- 8. Tolou-Shams M, Rizzo CJ, Conrad SM, et al. Predictors of detention among juveniles referred for a court clinic forensic evaluation. J Am Acad Psychiatry Law. 2014 Mar; 42(1): 56–65 [PubMed: 24618520]
- 9. Putni § AL. Substance use and the prediction of young offender recidivism. Drug Alcohol Rev. 2009;22(4):401–8
- Tolou-Shams M, Brown LK, Marshall BDL, et al. The behavioral health needs of first-time offending justice-involved youth: Substance use, sexual risk, and mental health. J Child Adoles Subst Abuse. 2020 June; 28(5), 291–303
- 11. Cauffman E A statewide screening of mental health symptoms among juvenile offenders in detention. J Am Acad Child Adolesc Psychiatry. 2004 Apr 1;43(4):430–9 [PubMed: 15187803]
- 12. Teplin LA, Abram KM, McClelland GM, et al. Psychiatric disorders in youth in juvenile detention. Arch Gen Psychiatry. 2002 Dec 1;59(12):1133 [PubMed: 12470130]
- 13. Gavazzi SM, Yarcheck CM, Lim J-Y. Ethnicity, gender, and global risk indicators in the lives of status offenders coming to the attention of the juvenile court. Int J Offender Ther Comp Criminol. 2005 Dec 1;49(6):696–710 [PubMed: 16249399]
- Bath E, Barnert E, Godoy S, et al. Substance use, mental health, and child welfare profiles of juvenile justice-involved commercially sexually exploited youth. J Child Adolesc Psychopharmacol. 2020 Jul 1;30(6):389–97 [PubMed: 32213099]
- 15. Burke JD, Mulvey EP, Schubert CA. Prevalence of mental health problems and service use among first-time juvenile offenders. J Child Fam Stud. 2015 Dec 1;24(12):3774–81 [PubMed: 26557012]
- Wasserman GA, Ko SJ, McReynolds LS. Assessing the mental health status of youth in juvenile justice settings. American Psychological Association [Internet]; 2004. Available from: 10.1037/ e300802005-002. Accessed January 4, 2021

17. Shufelt JL, Cocozza JJ. Youth with mental health disorders in the juvenile justice system: Results from a multi-state prevalence study. Natl Cent Ment Health Juv Justice. 2006;6

- Logan-Greene P, Tennyson RL, Nurius PS, Borja S. Adverse childhood experiences, coping resources, and mental health problems among court-involved youth. Child Youth Care Forum. 2017 Dec 1;46(6):923–46 [PubMed: 33132670]
- Mallett CA, Dare PS, Seck MM. Predicting juvenile delinquency: The nexus of childhood maltreatment, depression and bipolar disorder. Crim Behav Ment Health. 2009;19(4):235–46 [PubMed: 19639545]
- 20. Moore E, Gaskin C, Indig D. Childhood maltreatment and post-traumatic stress disorder among incarcerated young offenders. Child Abuse Negl. 2013 Oct 1;37(10):861–70 [PubMed: 23978574]
- Cohn M, van Domburgh L, Vermeiren R, et al. Externalizing psychopathology and persistence of offending in childhood first-time arrestees. Eur Child Adolesc Psychiatry. 2012 May 1;21(5):243– 51 [PubMed: 22362128]
- 22. Young S, Thome J. ADHD and offenders. World J Biol Psychiatry. 2011 Sep 1;12(sup1):124–8 [PubMed: 21906010]
- 23. Baglivio MT, Wolff KT, Piquero AR, et al. Racial/ethnic disproportionality in psychiatric diagnoses and treatment in a sample of serious juvenile offenders. J Youth Adolesc. 2017 Jul 1;46(7):1424–51 [PubMed: 27665279]
- 24. Barrett DE, Katsiyannis A. Juvenile delinquency recidivism: Are Black and White youth vulnerable to the same risk factors? Behav Disord. 2015 May 1;40(3):184–95
- 25. Trulson CR, Marquart JW, Mullings JL, Caeti TJ. In between adolescence and adulthood: Recidivism outcomes of a cohort of state delinquents. Youth Violence Juv Justice. 2005 Oct 1;3(4):355–87
- 26. Abram KM, Teplin LA, McClelland GM, Dulcan MK. Comorbid psychiatric disorders in youth in juvenile detention. Arch Gen Psychiatry. 2003 Nov 1;60(11):1097 [PubMed: 14609885]
- 27. Brogan L, Haney-Caron E, NeMoyer A, DeMatteo D. Applying the Risk-Needs-Responsivity (RNR) model to juvenile justice. Crim Justice Rev. 2015 Sep 1;40(3):277–302
- 28. Romer D, Hornik R, Stanton B, et al. "Talking" computers: A reliable and private method to conduct interviews on sensitive topics with children. J Sex Res. 1997 Jan 1;34(1):3–9
- Reynolds C, Kamphaus R. BASC-2: Behavior Assessment System for Children, Second Edition.
 Upper Saddle River, New Jersey: Pearson Education, Inc.; 2006
- 30. De Los Reyes A, Augenstein TM, Wang M, et al. The validity of the multi-informant approach to assessing child and adolescent mental health. PsycNET. Psychol Bull. 2015;141(4):858–900 [PubMed: 25915035]
- Loeber R, Green SM, Lahey BB. Mental health professionals' perception of the utility of children, mothers, and teachers as informants on childhood psychopathology. J Clin Child Psychol. 1990 Jun 1;19(2):136–43
- 32. Loeber R, Green SM, Lahey BB, Stouthamer-Loeber M. Differences and similarities between children, mothers, and teachers as informants on disruptive child behavior. J Abnorm Child Psychol. 1991 Feb 1;19(1):75–95 [PubMed: 2030249]
- 33. Kahler CW, Strong DR, Read JP. Toward efficient and comprehensive measurement of the alcohol problems continuum in college students: The Brief Young Adult Alcohol Consequences Questionnaire. Alcohol Clin Exp Res. 2005;29(7):1180–9 [PubMed: 16046873]
- 34. Simons JS, Dvorak RD, Merrill JE, Read JP. Dimensions and severity of marijuana consequences: Development and validation of the Marijuana Consequences Questionnaire (MACQ). Addict Behav. 2012 May 1;37(5):613–21 [PubMed: 22305645]
- 35. Wibbelink CJM, Hoeve M, Stams GJJM, Oort FJ. A meta-analysis of the association between mental disorders and juvenile recidivism. Aggress Violent Behav. 2017 Mar; 33:78–90
- 36. Houser KA, Saum CA, Hiller ML. Mental health, substance abuse, co-occurring disorders, and 3-year recidivism of felony parolees. Crim Just Behav. 2019 Sept;46(9):1237–54
- Zgoba KM, Reeves T, Tamburello A, Debilio L. Criminal recidivism in inmates with mental illness and substance use disorders. J Am Acad Psychiatry Law. 2020 Jun; 48(2):209–215 [PubMed: 32051198]

38. Reich WA. Mental health screening outcomes among justice-involved youths under community supervision. J Offender Rehabil. 2014 Apr;53(3):211–30

- McClelland GM, Elkington KS, Teplin LA, Abram KM. Multiple substance use disorders in juvenile detainees. J Am Acad Child Adolesc Psychiatry. 2004 Oct;43(10):1215–24 [PubMed: 15381888]
- 40. Conrad SM, Tolou-Shams M, Rizzo CJ, et al. Gender differences in recidivism rates for juvenile justice youth: The impact of sexual abuse. Law Hum Behav. 2014 Aug; 38(4): 305–314 [PubMed: 24127890]
- 41. Hoeve M, McReynolds LS, Wasserman GA. Service referral for juvenile justice youths: Associations with psychiatric disorder and recidivism. Adm Policy Ment Health. 2014; 41:379–89 [PubMed: 23397231]
- 42. Penney SR, Lee Z, Moretti MM. Gender differences in risk factors for violence: an examination of the predictive validity of the Structured Assessment of Violence Risk in Youth. Aggress Behav. 2010;36(6):390–404 [PubMed: 20623508]
- Becker SP, Kerig PK, Lim J-Y, Ezechukwu RN. Predictors of recidivism among delinquent youth: Interrelations among ethnicity, gender, age, mental health problems, and posttraumatic stress. J Child Adolesc Trauma. 2012 Jun;5(2):145–60
- 44. Mulder E, Brand E, Bullens R, Marle HV. A classification of risk factors in serious juvenile offenders and the relation between patterns of risk factors and recidivism. Crim Behav Ment Health. 2010;20(1):23–38 [PubMed: 20104471]
- Desai RA, Falzer PR, Chapman J, Borum R. Mental illness, violence risk, and race in juvenile detention: Implications for disproportionate minority contact. Am J Orthopsychiatry. 2012;82(1):32–40 [PubMed: 22239391]
- 46. Piquero AR. Disproportionate minority contact. Future Child. 2008;18(2):59–79 [PubMed: 21337998]
- 47. Steinka-Fry KT, Tanner-Smith EE, Dakof GA, Henderson C. Culturally sensitive substance use treatment for racial/ethnic minority youth: A meta-analytic review. J Subst Abuse Treat. 2017 Jan;75:22–37 [PubMed: 28237051]
- 48. Wasserman GA, Jensen PS, Ko SJ, et al. Mental health assessments in juvenile justice: Report on the Consensus Conference. J Am Acad Child Adolesc Psychiatry. 2003 Jul;42(7):752–61 [PubMed: 12819434]
- 49. Aalsma MC, Tong Y, Lane K, et al. Use of outpatient care by juvenile detainees upon community reentry: Effects of mental health screening and referral. Psychiatr Serv. 2012 Oct;63(10):997–1003 [PubMed: 22911470]
- Hoeve M, McReynolds LS, Wasserman GA. Service referral for juvenile justice youths: Associations with psychiatric disorder and recidivism. Adm Policy Ment Health. 2014 May;41(3):379–89 [PubMed: 23397231]
- 51. Funk R, Knudsen H, McReynolds L, et al. Substance use prevention services in juvenile justice and behavioral health: Results from a national survey. Health Justice. 2020;8(11):1–8 [PubMed: 31902061]
- 52. Tolou-Shams M, Yonek J, Galbraith K, Bath E. Text messaging to enhance behavioral health treatment engagement among justice-involved youth: Qualitative and user testing study. JMIR MHealth UHealth. 2019 Apr 5;7(4):e10904 [PubMed: 30950808]
- 53. Dishion TJ, Nelson SE, Kavanagh K. The family check-up with high-risk young adolescents: Preventing early-onset substance use by parent monitoring. Behav Ther. 2003 Sep;34(4):553–71
- 54. Dir A, Wiehe SE, Aalsma MC. Feasibility of a parent peer navigator program for parents of justice-involved youth. Presented at: 2020 Annual Indiana Clinical and Translational Sciences Institute; 2020 Sep; Virtual.
- Hoge RD. Risk, need, and responsivity in juveniles. In Heilbrun K, editor. APA Handbook of Psychology and Juvenile Justice. Washington, DC: American Psychological Association; 2016. p. 179–96

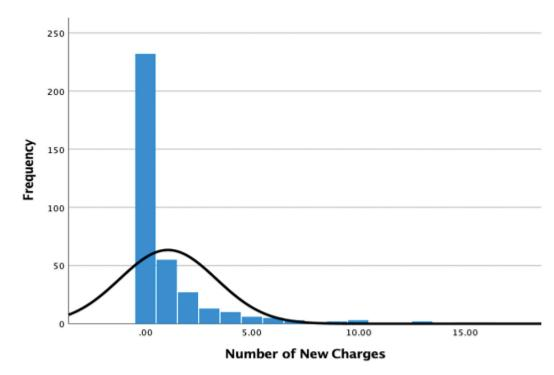
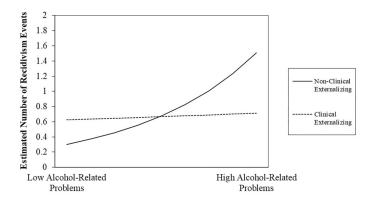


Figure 1. Distribution of number of new charges during two-year follow-up period



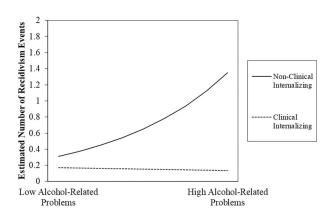


Figure 2. Interaction between psychiatric symptoms and alcohol related problems

Table 1.Descriptive statistics of the total sample and stratified by recidivism status.

Variable	Total Sample (N=361) M(SD) / %	Youth who Recidivated (n=129) M(SD) / (%)	Youth who did not Recidivate (n=232) M(SD) / (%)
Demographic Factors			
Sex (Male)	56.0%	60.5%	53.4%
Age	14.57 (1.54)	14.49 (1.55)	14.62 (1.54)
Race/Ethnicity			
White non-Latinx	33.0%	28.7%	35.3%
Black non-Latinx	11.4%	10.9%	11.6%
Other non-Latinx	7.8%	6.2%	8.6%
Multi-racial non-Latinx	6.9%	8.5%	6.0%
Latinx	41.0%	45.7%	38.4%
Out-of-home placement	10.2%	12.4%	9.1%
<u>Legal Factors</u>			
Offense Type (Delinquent)	51.0%	63.6%	44.0%
Psychiatric Factors			
Inpatient Hospitalization	12.7%	14.0%	12.1%
Internalizing Problems (Clinical)	14.1%	13.2%	21.2%
Externalizing Problems (Clinical)	18.3%	26.4%	19.8%
Substance Use Factors			
Alcohol-Related Problems	0.89 (2.39)	1.16 (2.79)	0.75 (2.13)
Cannabis-Related Problems	1.24 (2.58)	1.64 (3.23)	1.02 (2.12)

 Table 2.

 Results of stepwise regression models predicting recidivism.

	Model 1			Model 2				Model 3		Model 4		
	B (SE)	95% CI	X ²	B (SE)	95% CI	X^2	B (SE)	95% CI	X^2	B (SE)	95% CI	X^2
Demographic Factors												
Sex (Male)	-0.46 (0.24)	-0.92, 0.01	3.71 [†]	-0.39 (0.23)	$-0.84, \\ 0.06$	2.89 [†]	-0.29 (0.23)	$-0.74, \\ 0.16$	1.61	-0.48 (0.23)	-0.93, -0.03	4.44*
Age	-0.12 (0.08)	$-0.27, \\ 0.02$	2.67	-0.17 (0.74)	-0.31, -0.02	5.22*	-0.13 (0.07)	-0.28, 0.01	3.16 [†]	-0.22 (0.07)	-0.36, -0.07	8.47**
Race/ Ethnicity ^a												
Black non- Latinx	0.82 (0.38)	0.08, 1.56	4.70*	0.68 (0.37)	-0.05, 1.40	3.35 [†]	0.72 (0.36)	0.01, 1.43	3.93*	0.96 (0.37)	0.24, 1.68	6.82 **
Other non- Latinx	-0.46 (0.48)	$-1.40, \\ 0.49$	0.90	-0.53 (0.48)	$-1.47, \\ 0.40$	1.25	-0.46 (0.47)	$-1.38, \\ 0.46$	0.97	-0.08 (0.47)	$-1.01, \\ 0.84$	0.03
Multi-racial non-Latinx	0.54 (0.45)	-0.33, 1.42	1.49	0.76 (0.44)	-0.09, 1.62	3.06 [†]	0.78 (0.43)	-0.07, 1.62	3.27 [†]	1.12 (0.43)	0.29, 1.96	6.94**
Latinx	0.50 (0.26)	-0.00, 1.01	3.83*	0.30 (0.26)	-0.21, 0.81	1.34	0.33 (0.26)	-0.17, 0.83	1.68	0.63 (0.26)	0.12, 1.13	5.96*
Out-of-home placement	0.53 (0.35)	-0.15, 1.20	2.32	0.35 (0.34)	-0.32, 1.02	1.05	0.29 (0.34)	-0.37, 0.95	0.74	0.37 (0.32)	-0.27, 1.00	1.26
Legal Factors												
Offense Type (Delinquent)	-	-	-	0.84 (0.23)	0.38, 1.30	12.87***	0.67 (0.24)	0.20, 1.13	7.91**	0.81 (0.23)	0.35, 1.27	11.99**
Psychiatric Factors												
Inpatient Hospitalization	-	-	-	-	-	-	0.10 (0.33)	-0.55, 0.74	0.09	0.17 (0.32)	-0.46, 0.79	0.27
Internalizing Problems	-	-	-	-	-	-	-0.78 (0.35)	$-1.47, \\ -0.09$	4.91*	-0.75 (0.35)	-1.44, -0.06	4.54*
Externalizing Problems	-	-	-	-	-	-	0.54 (0.26)	0.03, 1.06	4.25*	0.54 (0.26)	0.03, 1.05	4.37*
Substance Use Factors												
Alcohol- Related Problems	-	-	-	-	-	-	-	-	-	1.17 (0.39)	0.42, 1.93	9.29**
Cannabis- Related Problems	-	-	-	-	-	-	-	-	-	0.43 (0.36)	-0.28, 1.14	1.43
Model Fit												
Deviance	275.25			277.34			280.96			280.01		
Pearson X ²	382.30			454.52			477.70			323.71		
df	352			351			348			346		

Note.

```
†p<.10
*
p<.05
**
p<.01
***
p<.001
```

 a Reference group=White, non-Latinx

Table 3.Results of interaction models examining the effects of co-occurring mental health and substance use factors on recidivism.

		Model	1		Model 2			Model	3	Model 4		
	B (SE)	95% CI	X ²	B (SE)	95% CI	X ²	B (SE)	95% CI	X ²	B (SE)	95% CI	X ²
Demographic Factors												
Sex (Male)	-0.45 (0.18)	-0.79, -0.10	6.24*	-0.43 (0.18)	-0.78, -0.08	5.79*	-0.44 (0.18)	-0.79, -0.09	6.08*	-0.44 (0.18)	-0.78, -0.09	6.04*
Age	-0.21 (0.06)	-0.32, -0.09	12.52***	-0.22 (0.06)	-0.34, -0.11	14.11***	-0.21 (0.06)	-0.33, -0.10	12.88***	-0.21 (0.06)	-0.33, -0.10	13.04***
Race/ Ethnicity ^a												
Black, non- Latinx	0.95 (0.28)	0.40, 1.50	11.32***	0.93 (0.28)	0.38, 1.48	10.81 **	0.93 (0.28)	0.38, 1.48	11.05 ***	0.93 (0.28)	0.38, 1.48	10.81**
Other, non- Latinx	-0.09 (0.39)	-0.86, 0.69	0.47	-0.10 (0.39)	$-0.87, \\ 0.68$	0.06	-0.12 (0.39)	-0.89, 0.65	0.09	-0.12 (0.39)	-0.90, 0.65	0.10
Multi-racial, non-Latinx	1.09 (0.33)	0.44, 1.74	10.84**	1.05 (0.33)	0.40, 1.70	10.11**	1.05 (0.33)	0.40, 1.70	10.10**	1.05 (0.33)	0.40, 1.69	10.09**
Latinx	0.67 (0.20)	0.27, 1.07	10.68**	0.66 (0.20)	0.26, 1.06	10.59**	0.64 (0.20)	0.24, 1.04	9.90**	0.63 (0.20)	0.24, 1.03	9.80**
Out-of- home placement	0.39 (0.25)	-0.09, 0.87	2.49	0.39 (0.25)	-0.09, 0.87	2.51	0.39 (0.25)	-0.09, 0.87	2.53	0.39 (0.25)	-0.09, 0.87	2.53
Legal Factors Offense Type (Delinquent)	0.77 (0.18)	0.41, 1.13	17.93***	0.79 (0.18)	0.43, 1.15	18.61***	0.76 (0.18)	0.40, 1.11	17.43***	0.75 (0.18)	0.40, 1.11	17.14***
Psychiatric Factors												
Inpatient Hospitalization	0.23 (0.24)	-0.24, 0.71	0.92	0.20 (0.24)	-0.28, 0.68	0.65	0.22 (0.24)	-0.26, 0.70	0.82	0.22 (0.24)	-0.26, 0.70	0.78
Internalizing Problems	-0.78 (0.29)	-1.35, 0.21	7.25 **	-0.88 (0.29)	-1.45, -0.31	9.07**	-0.85 (0.30)	-1.43, -0.27	8.17**	-0.88 (0.29)	-1.45, -0.31	9.05**
Externalizing Problems	0.54 (0.20)	0.16, 0.93	7.74**	0.56 (0.19)	0.18, 0.94	8.34**	0.55 (0.19)	0.17, 0.93	8.02**	0.56 (0.20)	0.17, 0.95	8.07**
Substance Use Factors												
Alcohol- Related Problems	1.27 (0.32)	0.65, 1.90	16.02***	1.40 (0.33)	0.75, 2.06	17.58***	1.12 (0.31)	0.52, 1.72	13.48***	1.10 (0.31)	0.50, 1.70	12.98***
Cannabis- Related Problems	0.46 (0.29)	-0.10, 1.02	2.58	0.40 (0.29)	-0.17, 0.96	1.91	0.44 (0.29)	-0.14, 1.02	2.25	0.45 (0.32)	-0.17, 1.08	2.03
Interaction Terms												
Internalizing × Alcohol	-1.50 (0.81)	-3.09, 0.09	3.40 [†]	-	-	-	-	-	-	-	-	-

	Model 1			Model 2			Model 3			Model 4		
	B (SE)	95% CI	X ²	B (SE)	95% CI	X^2	B (SE)	95% CI	X^2	B (SE)	95% CI	X ²
Externalizing × Alcohol	-	-	-	-1.29 (0.59)	-2.45, -0.12	4.70*	-	-	-	-	-	-
Internalizing × Cannabis	-	-	-	-	-	-	-0.23 (0.76)	-1.73, 1.26	0.09	-	-	-
Externalizing × Cannabis	-	-	-	-	-	-	-	-	-	-0.14 (0.58)	-1.29, 1.00	0.06
Model Fit												
Deviance	400.63			399.78			404.30			404.33		
Pearson X ²	494.88			494.85			520.67			520.76		
df	346			346			346			346		

Page 19

Note.

Tolou-Shams et al.

†p<.10

* p<.05

** p<.01

*** p<.001

^aReference group=White, non-Latinx